





Mercury, Arsenic and Selenium in Channel Catfish from the Allegheny, Monongahela and Ohio Rivers near Pittsburgh PA: Implications for metallotoxin source identification and fish consumption by local anglers.

APHA Conference, 2007, Paper #157770

<u>Conrad Dan Volz, DrPH, MPH 1</u>, Yan Liu, BS Env Eng, MPH 1, Nancy Sussman, PhD 1, Sean Brady, BS, MA 2, Paul Caruso 3, Tiffany Green, BS 1, Myron Arnowitt, BA 4, Jim Peterson, PhD 1, Charles Christen, MEd, LPC 5, Maryann Donovan, MPH, PhD 6, Devra Lee Davis, PhD, MPH 6, Patricia Eagon, PhD 7, Kelly McMahon, MD 8, Ravi K. Sharma, PhD 5

(1) Department of Environmental and Occupational Health, Graduate School of Public Health (GSPH), University of Pittsburgh (UP) (2) Venture Outdoors (3) Channel Catfish Angler
(4) Clean Water Action (5) Department of Behavioral and Community Health Sciences, GSPH, UP (6) Center for Environmental Oncology, UP Cancer Institute (7) Department of Gastroenterology, Hepatology and Nutrition, School of Medicine, UP (8) University of Pittsburgh Medical Center- Passavant

http://www.pitt.edu/~cdv5/



<u>Why Fish in Public Health Work?</u> The Basis for Biomonitoring Ecological Receptors as Sentinels for Water Quality and Human Exposure

- Contaminants in sediments and water bioaccumulate in aquatic food chains and concentration levels can be magnified well over 100X in higher trophic level feeders.
- Lipophylic chemicals are more rapidly exchanged between the water and organism than they are excreted or biodegraded by the organism.
- The channel catfish is a high fat, higher trophic level, piscivirous fish (piscivirous fish eat other fish).
- Fish classically bioaccumulate methylmercury and selenium and lipophylic pharmaceutical estrogens and estrogen mimicking chemicals such as nonylphenol.
- Semi-subsistence anglers eat appreciable quantities of river caught fish and recreational anglers are also exposed to toxins in fish through ingestion.
- Fish are the "Canaries in the Coal Mine" for water quality. Biomonitoring fish can lead to informed hypothesis regarding deposition of air contaminants as well as sources of water pollution.



Initial Hypothesis

- Channel catfish caught near the Edger Thompson Works, on the Monongahela River and at Point State Park will have significantly higher fillet levels of Hg, Se and As than catfish from the Allegheny River at Highland Park Dam because of legacy and current iron and steel pollution and the because there are over 300 combined and sanitary sewer overflows (CSO/SSO) within a 10 mile radius of these points.
- Channel catfish caught near the Kittanning Dam, approximately 40 miles upstream from Pittsburgh, will contain the lowest levels of Hg, As and Se in flesh since the closest industrial production sites are far upstream of this site (Oil City PA) and only one CSO/SSO is within 3 miles of this site.

Fisherman from focus groups suggest that they would eat fish from the Kittanning PA area because they come from water with far less pollution loads than the rivers nearer to Pittsburgh.



Objective A:

To determine if the levels of mercury, arsenic and/or selenium in channel catfish fillet vary by locations of catch in Southwestern PA and with

store-bought fish.





Objective B:

To determine if we can use catfish as sentinels to identify the ultimate source(s) of contaminants

in water.



Objective C:

To establish the safety of channel catfish as a food for semisubsistence and recreational fishers.



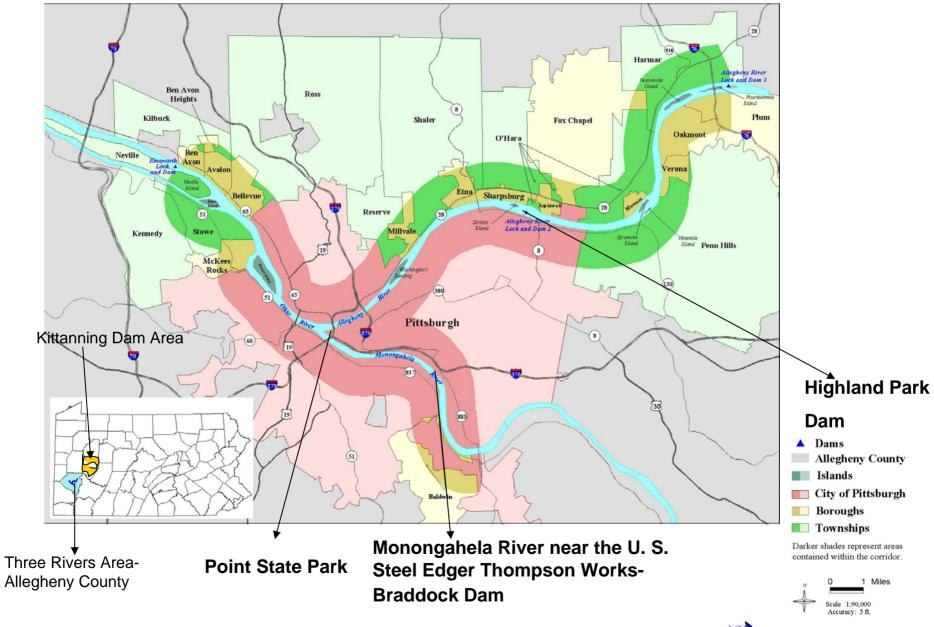




To engage individual anglers and fishing groups in a Community Based Participatory Research project.



Locations of Channel Catfish Sampling in Southwestern Pennsylvania



UNIVERSITY OF PITTSBURGH • GR

Methods

Fish were caught by rod and reel method using a Community Based Participatory Research approach (scientists catch smaller fish than anglers). Local anglers were recruited to catch fish.

The geo-coordinates of all fish collection locations were determined on a Garmin, GPS Map 60CSx device and were used in ArcView 9.2 map production.

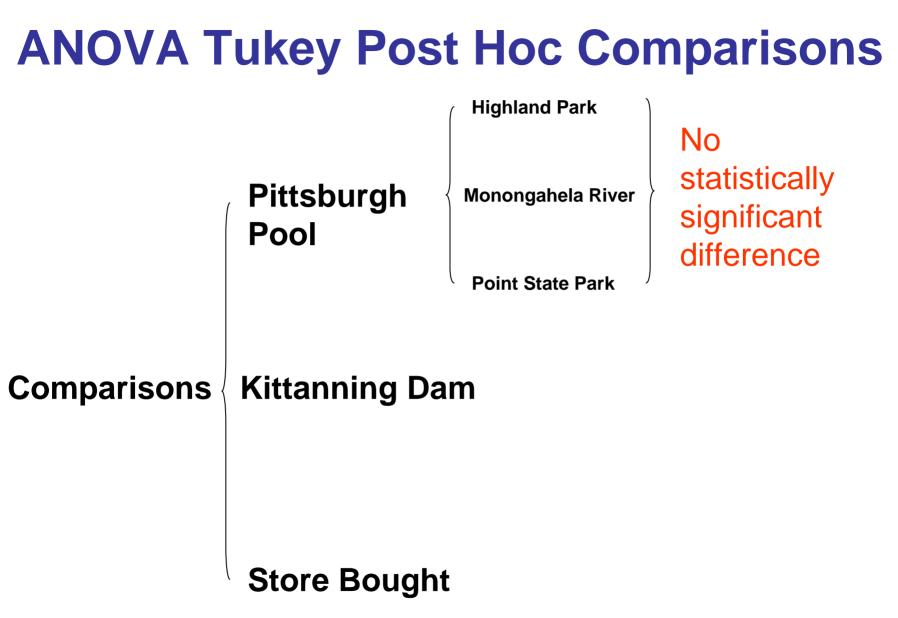
10-15 catfish were caught at each location and 10 channel catfish were store-bought.

0.5 gram of catfish fillet was microwave digested in nitric acid. As and Se were analyzed by collision cell ICP-MS with calibration by the method of standard additions. Mercury was analyzed by isotope dilution cold vapor ICP-MS.

Data were log-transformed and analyzed by ANOVA with Tukey post hoc tests using SPSS 15.0.

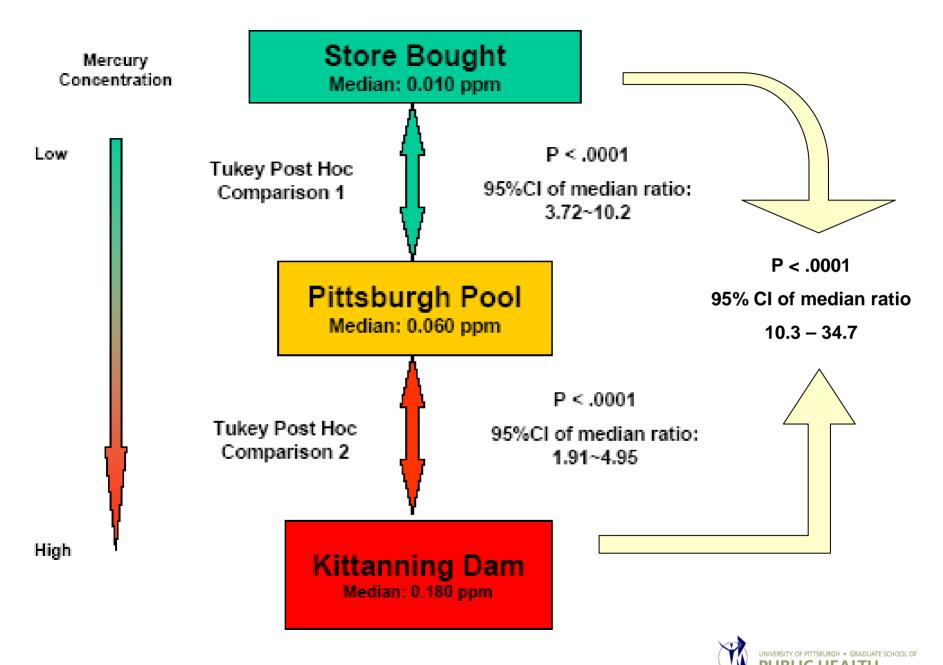


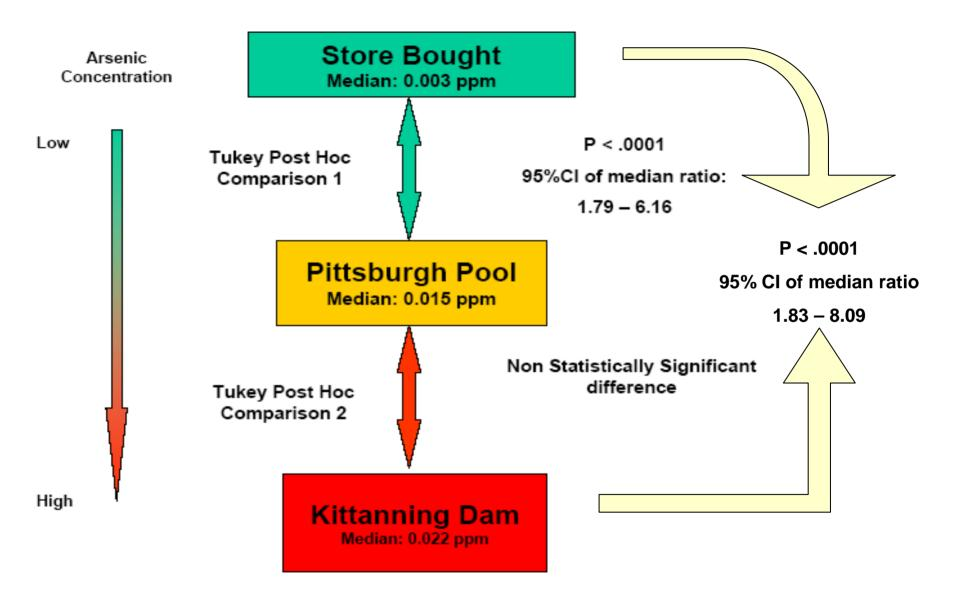




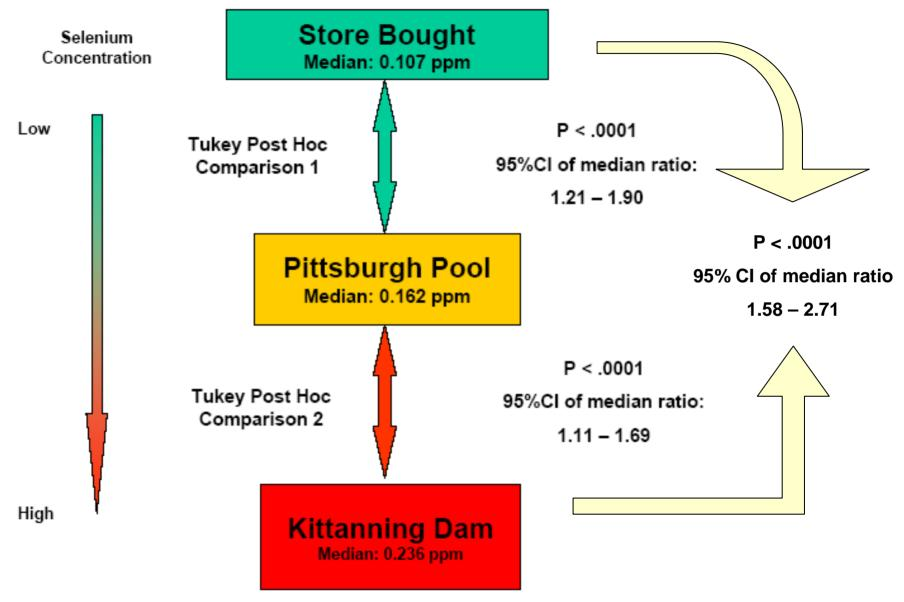






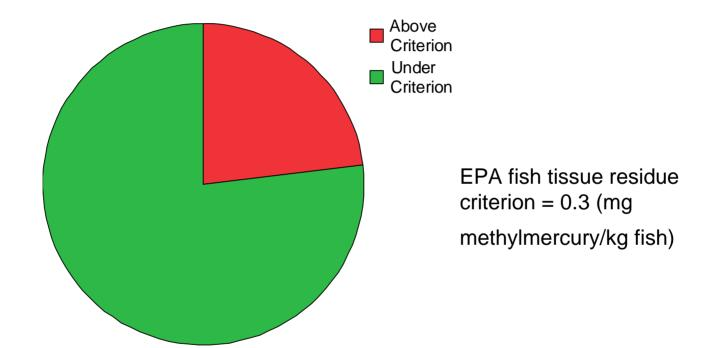








Percentage of Channel Catfish Samples Caught in the Kittanning Dam Area Over EPA Fish Tissue Residue Criterion for Mercury



23% of samples caught within 500 yards of the Kittanning Dam had higher mercury levels than the EPA criterion.



Weight and Length of River Caught Channel Catfish by Location

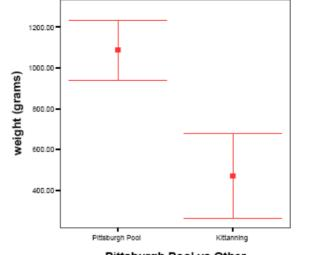
| Locations | | Mean of Weight (g) | Mean of Length (cm) |
|---------------------|----------------------|--------------------------|---------------------------|
| Pittsburgh Pool | Highland Park Dam | 1219.2 | 48.5 |
| | Monongahela River | 1018.9 | 46.1 |
| | Point State Park | 1028.3 | 45.9 |
| Kittanning Dam Area | | 470.1 | 37.1 |



Weight of Channel Catfish Caught in Different Locations

Mean of Weight

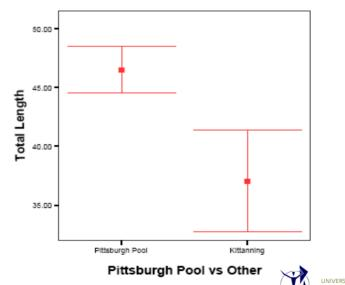
Pittsburgh Pool: 1086.8g Kittanning Dam: 470.5g T-Test P-value < 0.0001 95% CI of Mean Diff: [343.8, 888.7] g



Pittsburgh Pool vs Other

Total Length of Channel Catfish Caught in Different Locations

Mean of Total Length Pittsburgh Pool: 46.5 cm Kittanning Dam: 37.1 cm T-Test P-value < 0.0001 95% CI of Mean Diff: [5.4, 13.5] cm



Error Bars show 95.0% CI of Mean

Error Bars show 95.0% Cl of Mean

Pearson Correlation Coefficient Between As, Se and Hg

| | Arsenic Vs Selenium | Selenium Vs Mercury | Arsenic Vs Mercury |
|----------------------------|---------------------------|---------------------------|--------------------------|
| Correlation Coefficient | 0.07 | 0.50 | 0.16 |
| P-value | 0.574 | 0.001 | 0.205 |

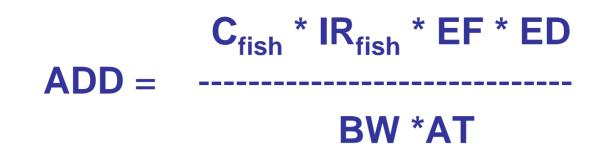
Significantly positive correlation between Se and Hg concentrations in channel catfish tissue.



Risk Assessment for Population Subgroups Consuming Channel Catfish Caught Near Kittanning Dam







Where

EF

- ADD = Average Daily Dose (ingestion of contaminated fish, mg/kg-day)
- **C**_{fish} = Concentration of contaminants in fish (mg/kg fish) 95% CI: (.154 - .282) mg/kg fish (Kittanning Area)
- **IR**_{fish} = per capita intake rate of fish (kg fish/meal)
 - = exposure frequency (meals/day)
- **ED** = exposure duration (day/week)
- **BW** = body weight (kg) and
- **AT** = averaging time (days/week)



The hazard quotient is be calculated by:

Hazard Quotient = ADD/RfD

Where,

RfD: the oral reference dose (10⁻⁴ mg/kg-day)

>1, excess non-carcinogenic health risk

Hazard Quotient

<=1, no excess non-carcinogenic health risk

| Subgroup | ADD (range, mg/kg-day) | Hazard Quotients (range) |
|------------------------------|---|-----------------------------|
| 3-8 yr | 4.6 x 10 ⁻⁴ - 8.3 x 10 ⁻⁴ | 5 – 8 |
| 9-15 yr | 4.4 x 10 ⁻⁴ - 8.1 x 10 ⁻⁴ | 4 – 8 |
| Women of childbearing age | 3.1 x 10 ⁻⁴ - 5.7 x 10 ⁻⁴ | 3 – 6 |
| Adults | 2.9 x 10 ⁻⁴ - 5.2 x 10 ⁻⁴ | 3 – 5 |





- Hg, As and Se concentrations in channel catfish fillet were not significantly different in the Pittsburgh Pool as originally hypothesized. Channel catfish caught in highly legacy contaminated areas of the Monongahela River did not differ in flesh concentrations of Hg, As or Se from fish caught in the same pool but in the Allegheny River portion of the pool.
- ✓ The Pittsburgh Pool may be considered a locked water system due to the lock and dam system on all area rivers.
- ✓ Pollution discharged into the Pittsburgh Pool from industrialized sources and sewer overflows may be evenly distributed through the water body.
- ✓ Fish caught at each location within the Pittsburgh Pool may range throughout the pool.



Conclusions

- The original hypothesis that fish from Kittanning would be lower in the monitored contaminants than fish from heavily contaminated legacy areas nearer to Pittsburgh is rejected.
- Hg and Se levels in catfish fillet tissue did vary significantly between the Pittsburgh Pool and 40 miles upstream at the Kittanning Dam. Fish from the Kittanning area had approximately 3 and 1.5 times the Hg and Se, respectively than fish from the Pittsburgh area.
- Modeling of area coal-fired power plant emissions and deposition patterns, wastewater effluent containing high levels of Se and the leaching and runoff from piles of flyash stored near the Allegheny River or within the watershed is hypothesized as being the source of the higher Hg and Se levels in fish in the Kittanning Dam area.
- ✓ As concentrations in fish flesh may not be higher in the Kittanning fish vs. Pittsburgh fish because As is not classically bioaccumulated in fish and is thought to be highly internally regulated.
- Nevertheless, the median As concentration in both Kittanning and Pittsburgh Pool fishes were between 1.8 to 8.1 times (with 95% confidence) the median As concentration of storebought fish (farm raised-Georgia, USA).



Public Health Implications

- Anglers and their families who consume channel catfish from Kittanning are at significantly higher risk of health effects (mainly neurological health endpoints) from ingestion of Hg.
- This risk assessment may actually represent an underestimation of true risk since fish were taken in the fall season and not during the summer when bioaccumulation rates are highest. Some depuration may have occurred in fish.
- Channel catfish are not the highest trophic level in this riverine system. Walleye and pike, more prized by anglers as table fare, are expected to have even higher levels of Hg in fillet tissue.
- High mercury and selenium levels in fish from Kittanning as well as the elevated As levels over store-bought are thought to occur because of pollution from coal powered electrical generation facilities. This implies that people living in the affected areas near Kittanning may have high total body burdens of Hg and other heavy metals through inhalation and ingestion of other locally grown food and untested drinking water. We plan a program of Hg and other metal and metalloid biomarker assessment in discrete population groups living near Kittanning to begin to assess total exposure to Hg, As, Se and other metals associated with power plant emissions.



Public Health Implications

- More fish need to be sampled from more sampling locations on the river so that more specific fish consumption advisories can be issued to anglers.
- The Community Based Participatory Research approach performed beyond our expectations and energized the local fishing community to become stewards of the rivers.
- Because of the publication of the research results in local public media, local anglers are more actively energized to volunteer in the upcoming research in Spring, 2008, using fish as sentinels to further identify multiple pollution sources.



Acknowledgements

- The project is funded by the Highmark Foundation, Healthy People-Healthy Communities Project, the DSF Charitable Trust and the Heinz Endowments through the Center for Environmental Oncology of the University of Pittsburgh Cancer Institute.
- CDV, DLD and RKS receive funding through the Centers for Disease Control and Prevention's Environmental Public Health Tracking (EPHT) Network through the University of Pittsburgh's Academic Center for Excellence in EPHT.
- Program partners included Venture Outdoors, Clean Water Action, and the Bassmasters Groups of Western Pennsylvania.
- Special thanks to Mr. Paul Caruso, Ms. Karen Gainey, Mr. Matt Weaver and many individual anglers in the Southwestern PA area.

